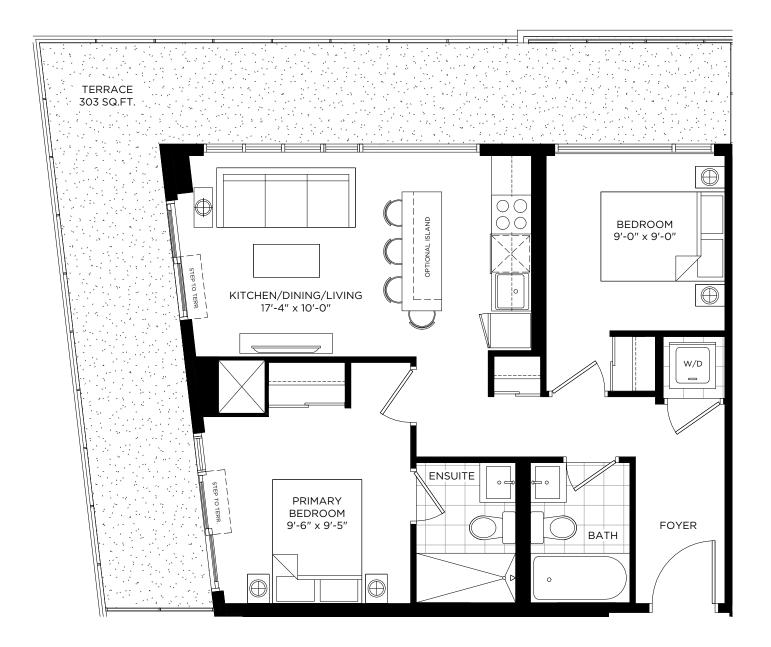
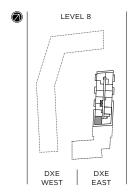


DXE №2A / 955 SQ.FT.

INDOOR: 652 SQ.FT. + OUTDOOR: 303 SQ.FT.







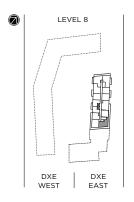




DXE №2B / 1080 SQ.FT.

INDOOR: 720 SQ.FT. + OUTDOOR: 360 SQ.FT.









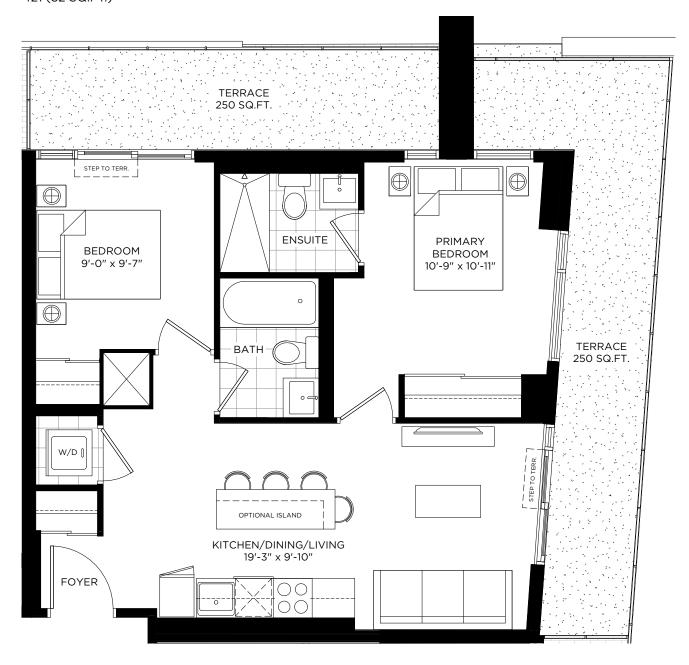


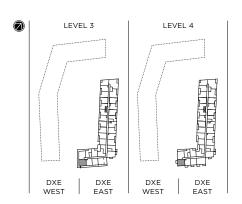
DXE №2C / 909 SQ.FT.

INDOOR: 659 SQ.FT. + OUTDOOR: 250 SQ.FT.

BALCONY FOR DXE EAST:

421 (52 SQ.FT.)









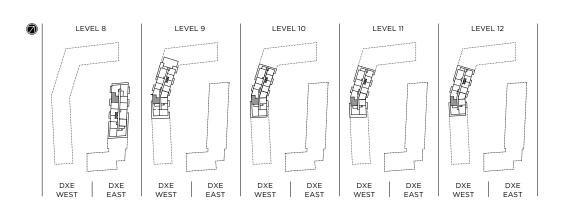


DXE №2E / 753 SQ.FT.

INDOOR: 696 SQ.FT. + OUTDOOR: 57 SQ.FT.

BALCONY FOR DXE WEST:1008, 1107, 1207
(62 SQ.FT.)









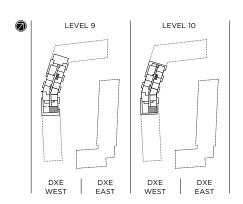


DXE №2F / 1103 SQ.FT.

INDOOR: 699 SQ.FT. + OUTDOOR: 404 SQ.FT.

BALCONY FOR DXE WEST:1006 (175 SQ.FT.)





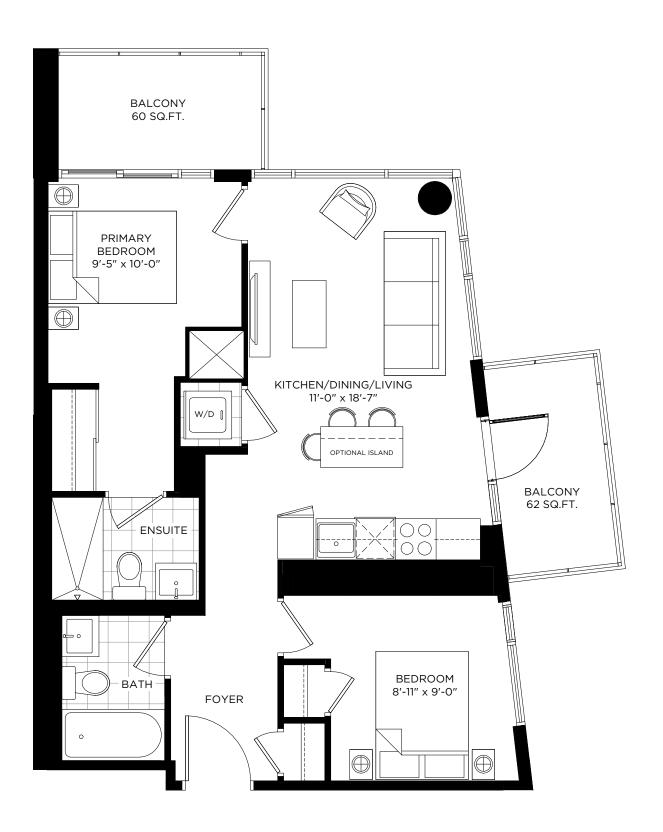


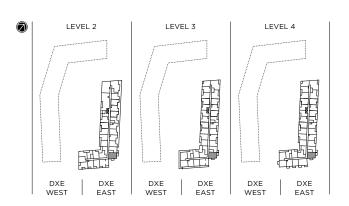




DXE №2G / 801 SQ.FT.

INDOOR: 679 SQ.FT. + OUTDOOR: 122 SQ.FT.









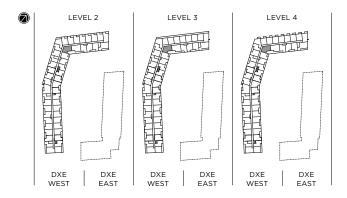


DXE №2H / 866 SQ.FT.

INDOOR: 682 SQ.FT. + OUTDOOR: 184 SQ.FT.



TERRACE FOR DXE WEST: 241 (180 SQ.FT.)





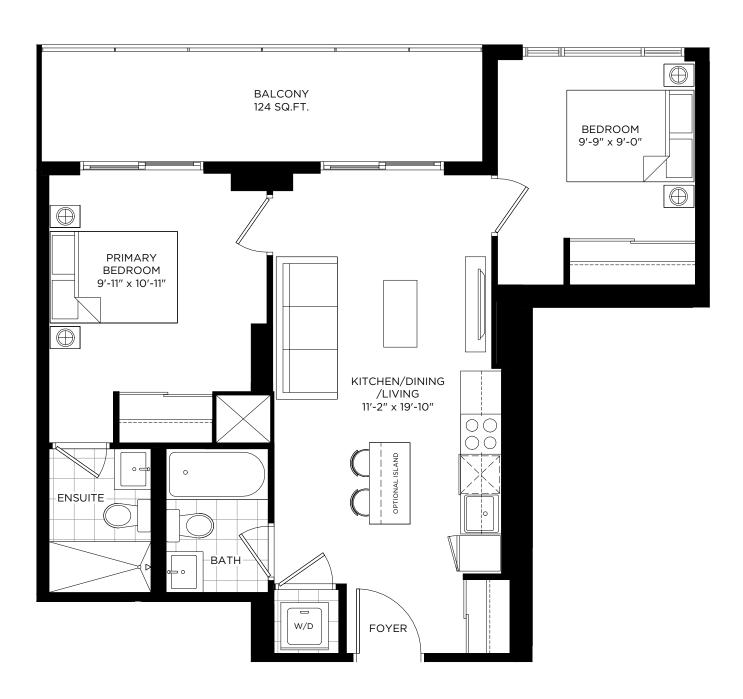


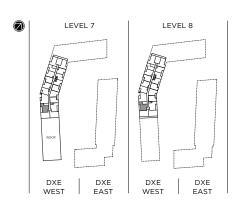




DXE №21 / 813 SQ.FT.

INDOOR: 689 SQ.FT. + OUTDOOR: 124 SQ.FT.





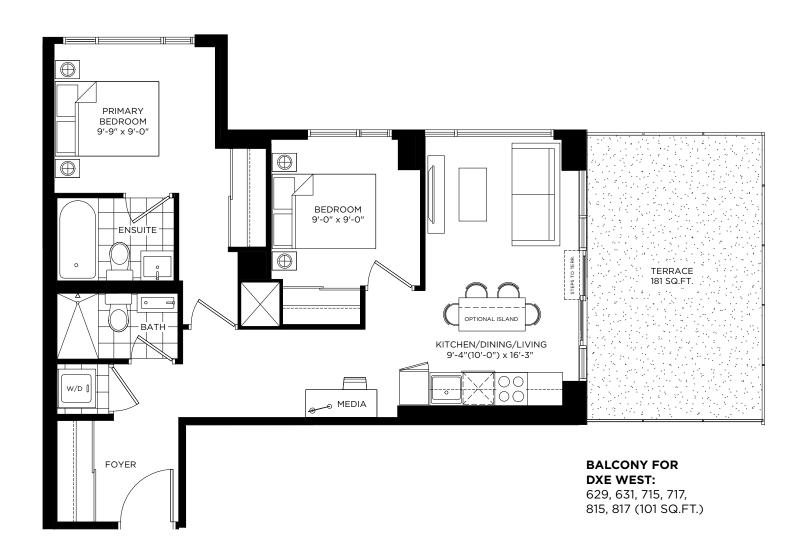


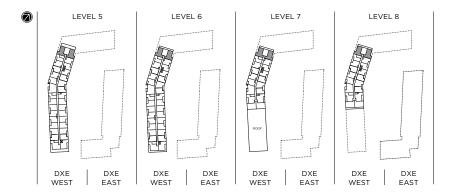




DXE №2K / 879 SQ.FT.

INDOOR: 698 SQ.FT. + OUTDOOR: 181 SQ.FT.







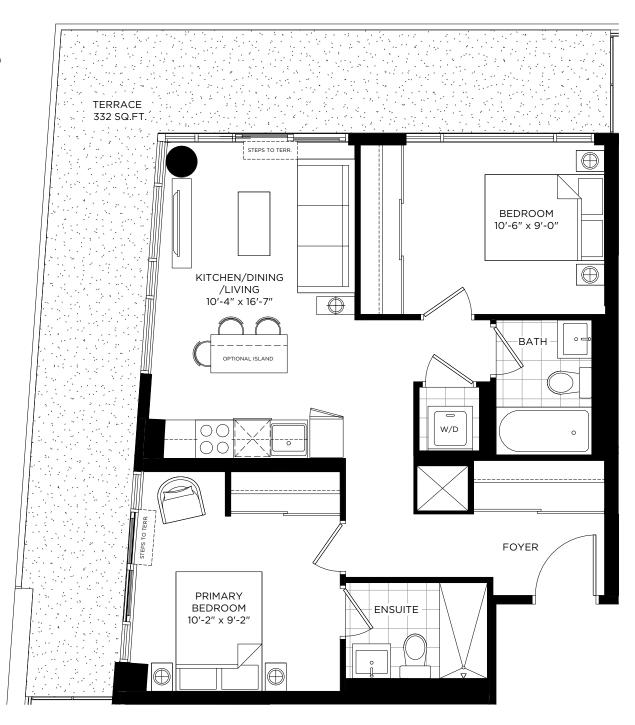


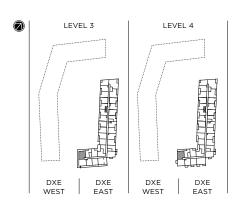


DXE №2L / 1040 SQ.FT.

INDOOR: 708 SQ.FT. + OUTDOOR: 332 SQ.FT.

BALCONY FOR DXE EAST: 422 (135 SQ.FT.)





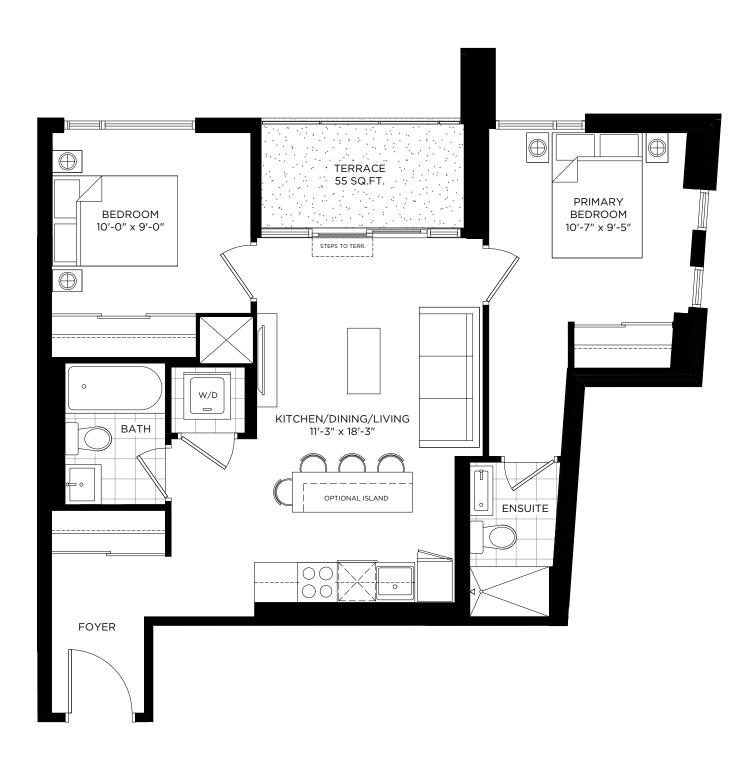


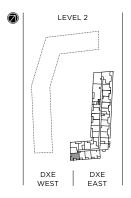




DXE №2M / 791 SQ.FT.

INDOOR: 736 SQ.FT. + OUTDOOR: 55 SQ.FT.





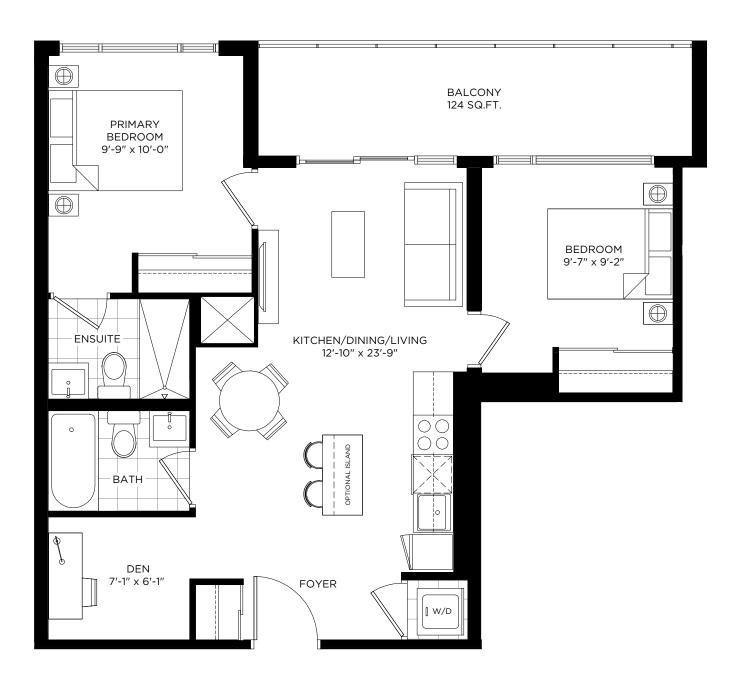


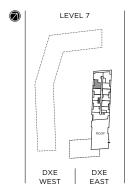




DXE №2N / 843 SQ.FT.

INDOOR: 719 SQ.FT. + OUTDOOR: 124 SQ.FT.





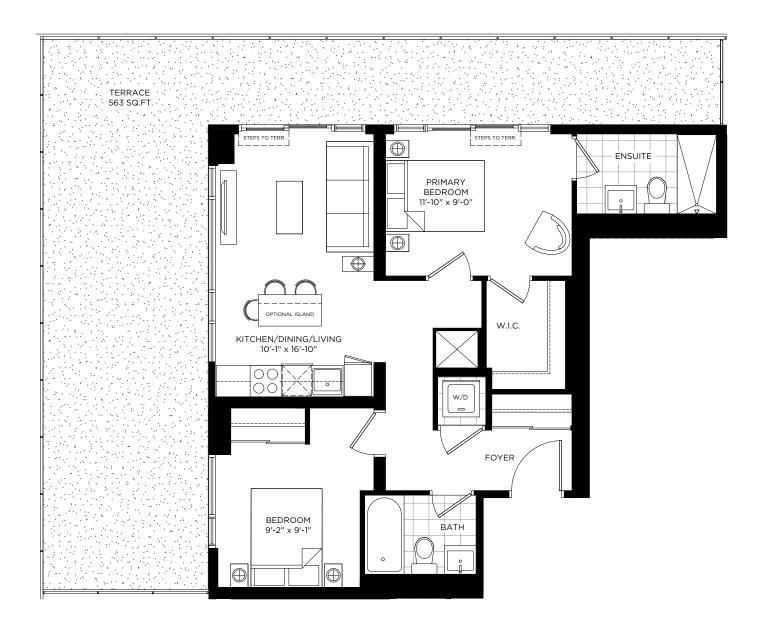




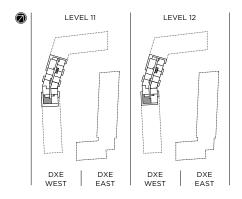


DXE №20 / 1306 SQ.FT.

INDOOR: 743 SQ.FT. + OUTDOOR: 563 SQ.FT.



BALCONY FOR DXE WEST: 1206 (389 SQ.FT.)





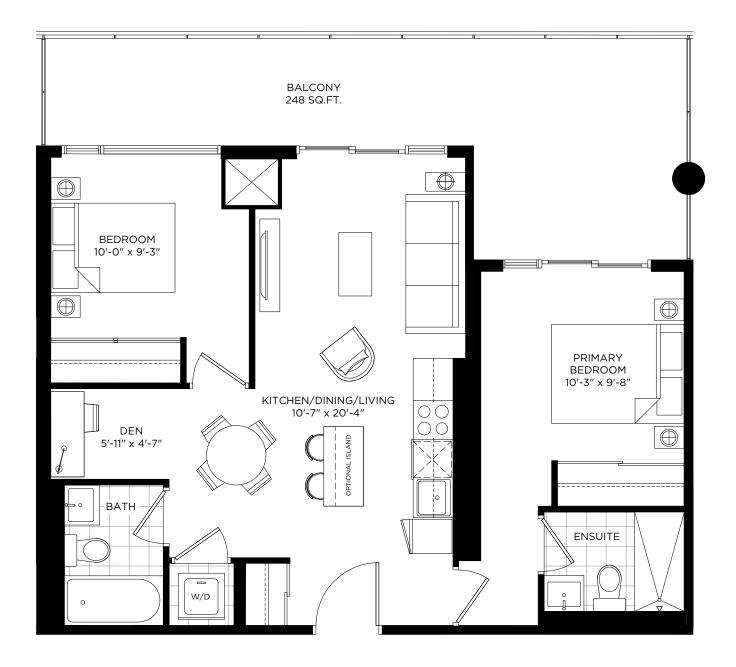


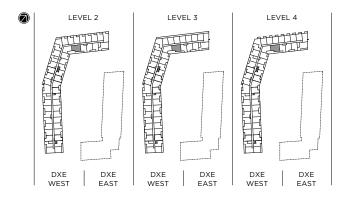


DXE №2P / 993 SQ.FT.

INDOOR: 745 SQ.FT. + OUTDOOR: 248 SQ.FT.

TERRACE FOR DXE WEST: 240 (459 SQ.FT.)









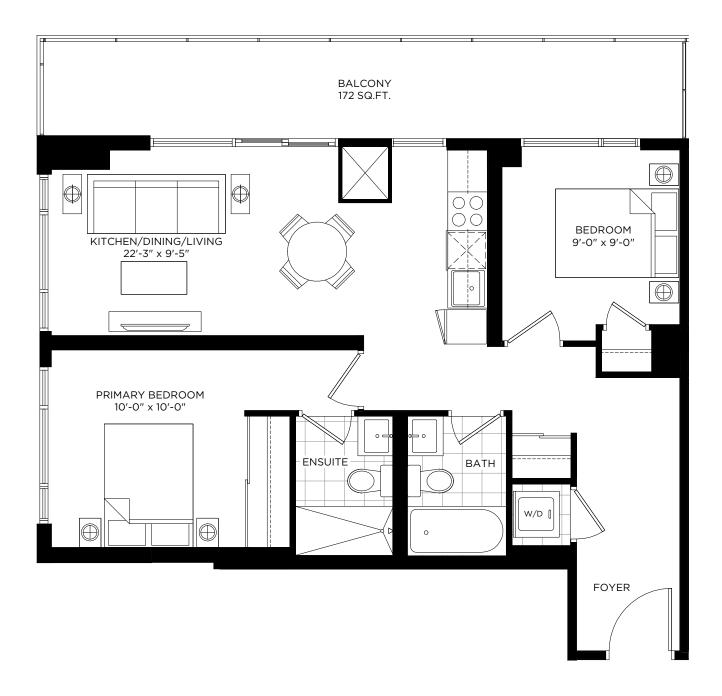


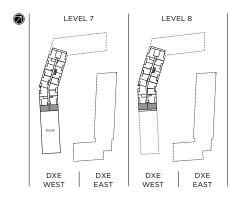
DXE №2Q / 918 SQ.FT.

INDOOR: 746 SQ.FT. + OUTDOOR: 172 SQ.FT.

TERRACE FOR DXE WEST:

706, 707 (172 SQ.FT.)





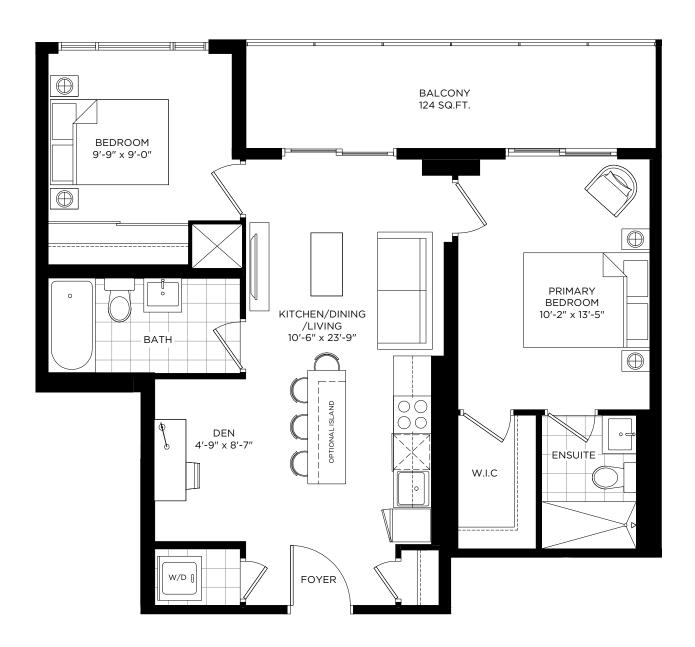


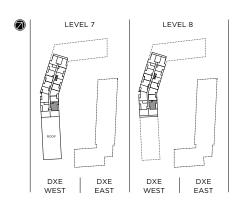




DXE №2R / 900 SQ.FT.

INDOOR: 776 SQ.FT. + OUTDOOR: 124 SQ.FT.





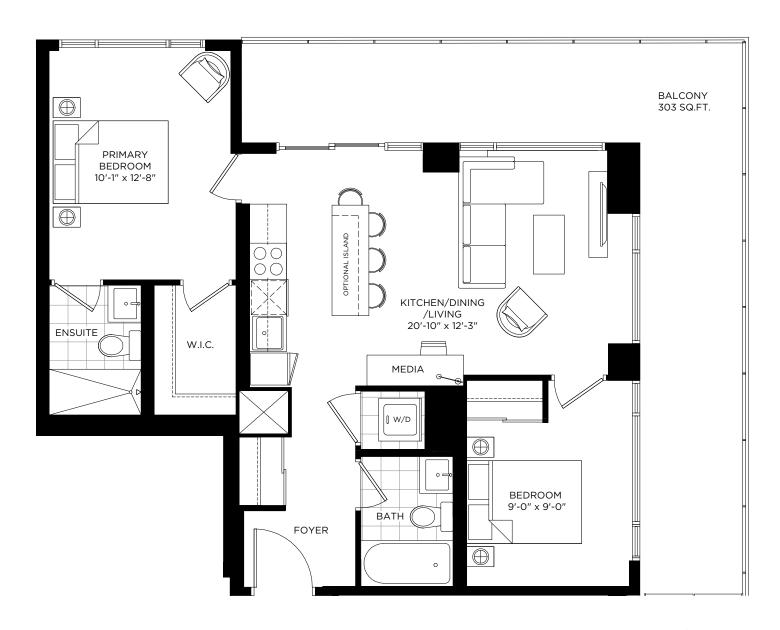




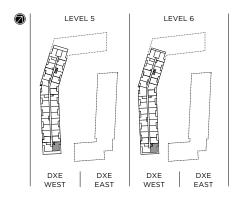


DXE №2S / 1083 SQ.FT.

INDOOR: 780 SQ.FT. + OUTDOOR: 303 SQ.FT.



TERRACE FOR DXE WEST: 513 (424 SQ.FT.)



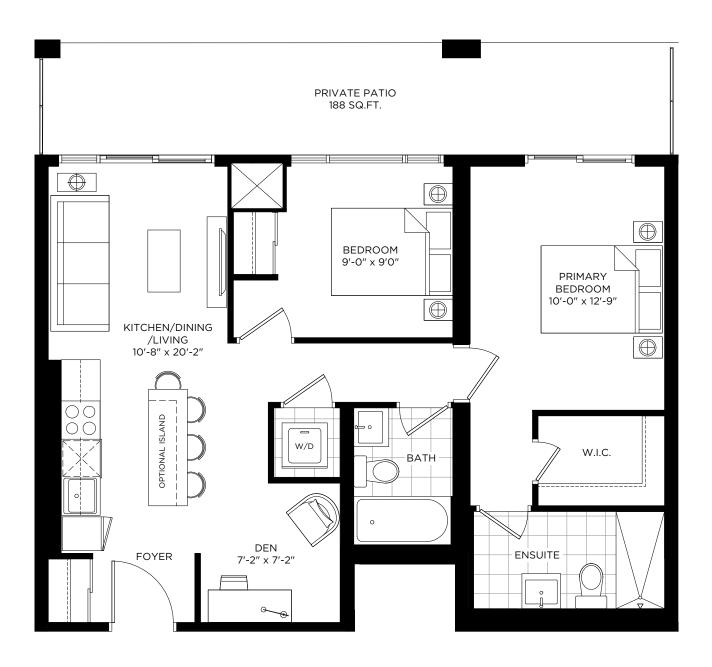


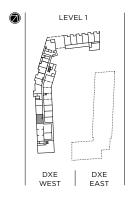




DXE №2T / 976 SQ.FT.

INDOOR: 788 SQ.FT. + OUTDOOR: 188 SQ.FT.





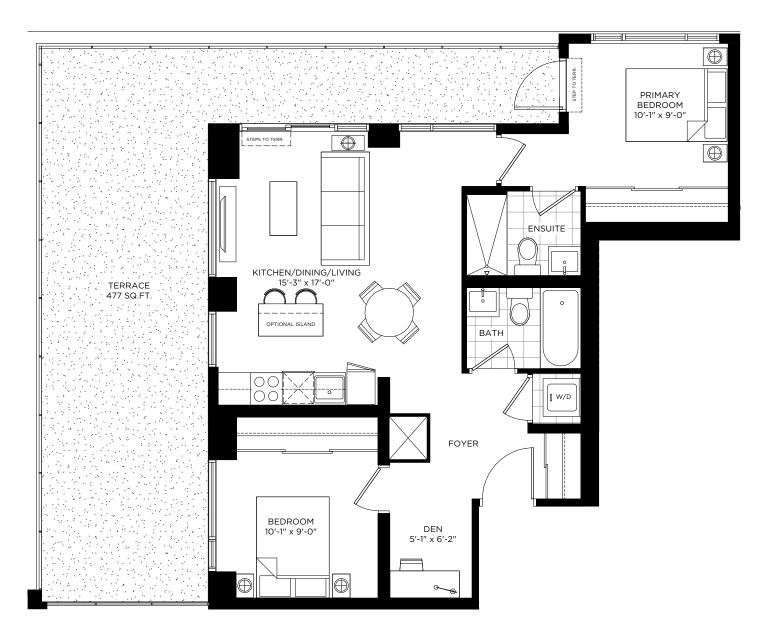




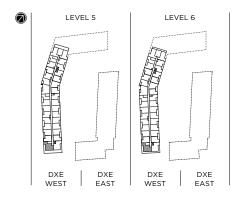


DXE №2U / 1271 SQ.FT.

INDOOR: 794 SQ.FT. + OUTDOOR: 477 SQ.FT.



BALCONY FOR DXE WEST: 614 (326 SQ.FT.)



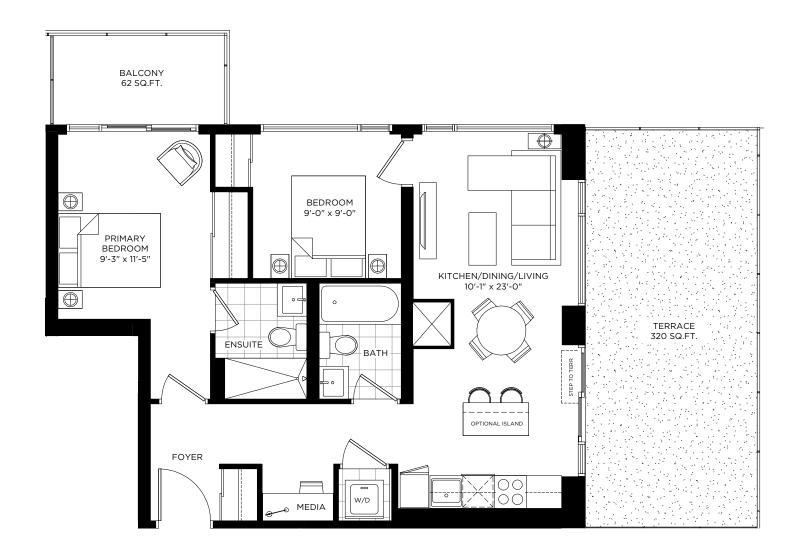




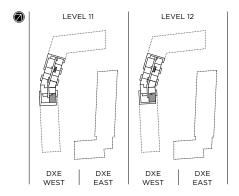


DXE №2V / 1127 SQ.FT.

INDOOR: 807 SQ.FT. + OUTDOOR: 320 SQ.FT.



BALCONY FOR DXE WEST: 1205 (203 SQ.FT.)







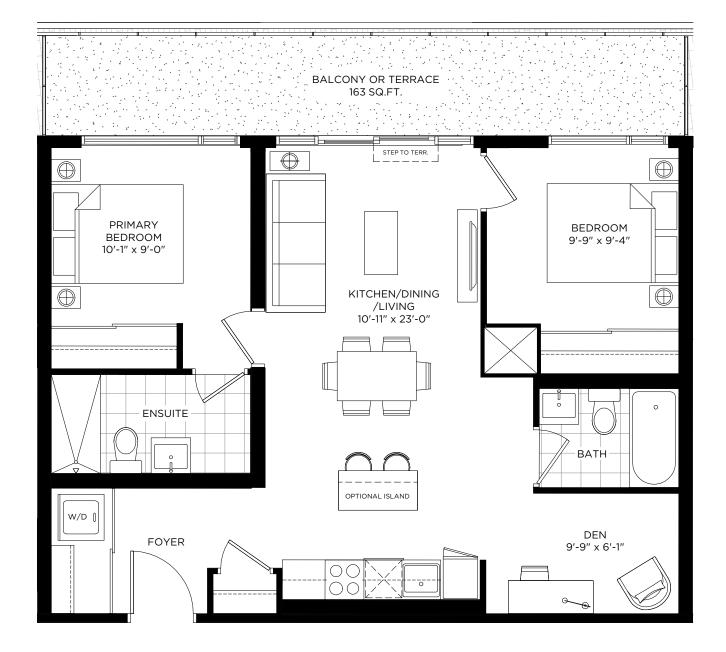


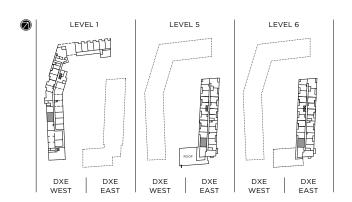
DXE №2W / 972 SQ.FT.

INDOOR: 809 SQ.FT. + OUTDOOR: 163 SQ.FT.

TERRACE FOR DXE WEST:

102 (174 SQ.FT.)









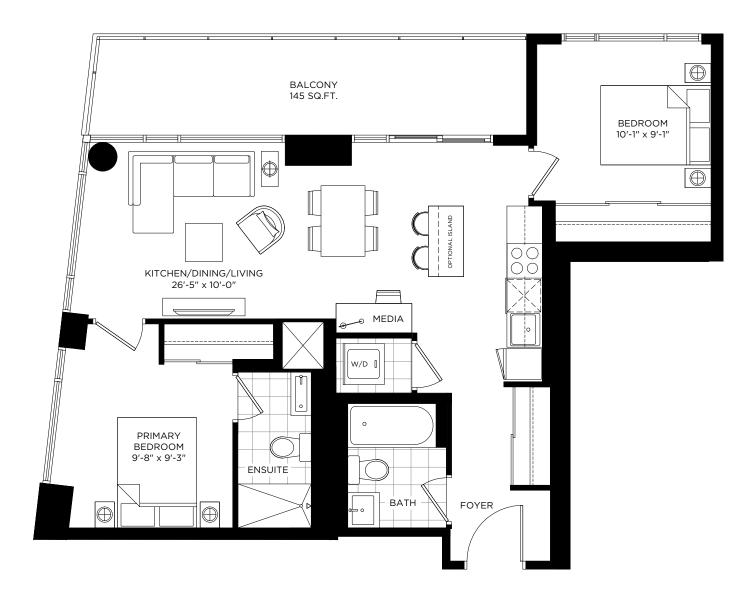


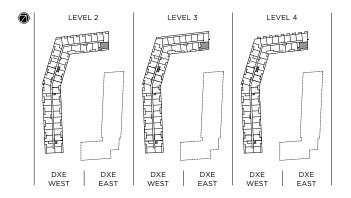
DXE №2X / 948 SQ.FT.

INDOOR: 803 SQ.FT. + OUTDOOR: 145 SQ.FT.

TERRACE FOR DXE WEST:

236 (135 SQ.FT.)











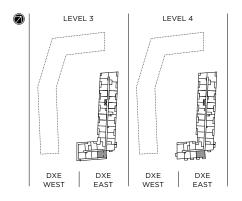
DXE №2Y / 931 SQ.FT.

INDOOR: 807 SQ.FT. + OUTDOOR: 124 SQ.FT.

TERRACE FOR DXE EAST:

318 (168 SQ.FT.)







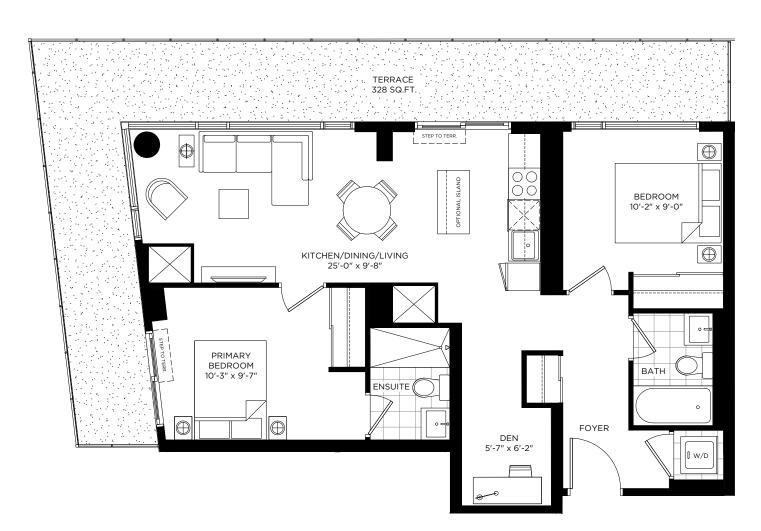


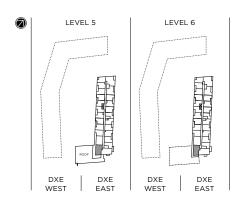


DXE №2Z / 1148 SQ.FT.

INDOOR: 820 SQ.FT. + OUTDOOR: 328 SQ.FT.

BALCONY FOR DXE EAST: 618 (328 SQ.FT.)







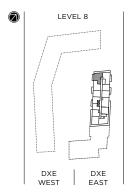




DXE №2AA / 1105 SQ.FT.

INDOOR: 820 SQ.FT. + OUTDOOR: 285 SQ.FT.





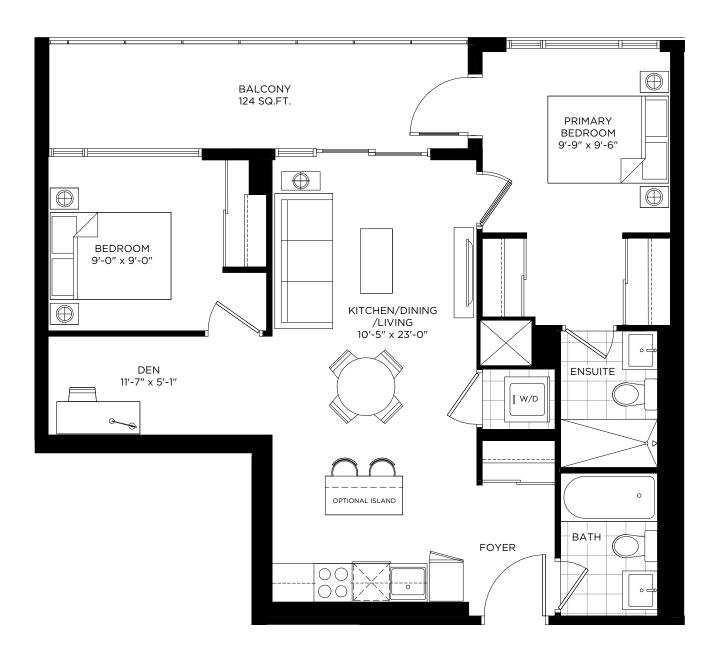


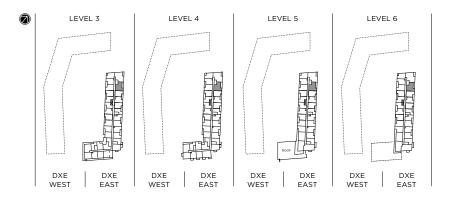




DXE №2BB / 909 SQ.FT.

INDOOR: 785 SQ.FT. + OUTDOOR: 124 SQ.FT.









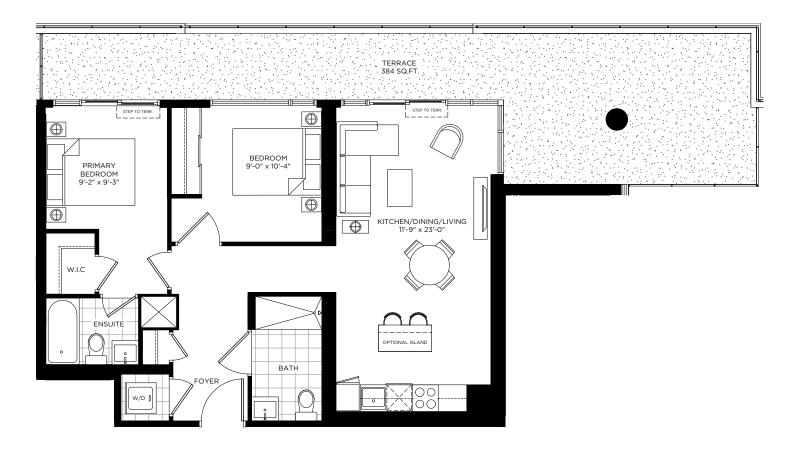


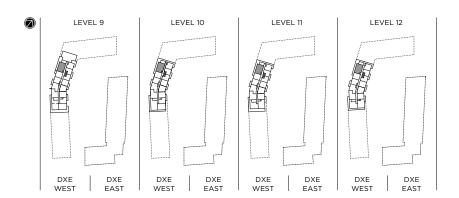
DXE №2CC / 1233 SQ.FT.

INDOOR: 849 SQ.FT. + OUTDOOR: 384 SQ.FT.

BALCONY FOR DXE WEST:

1012, 1111, 1211 (366 SQ.FT.)





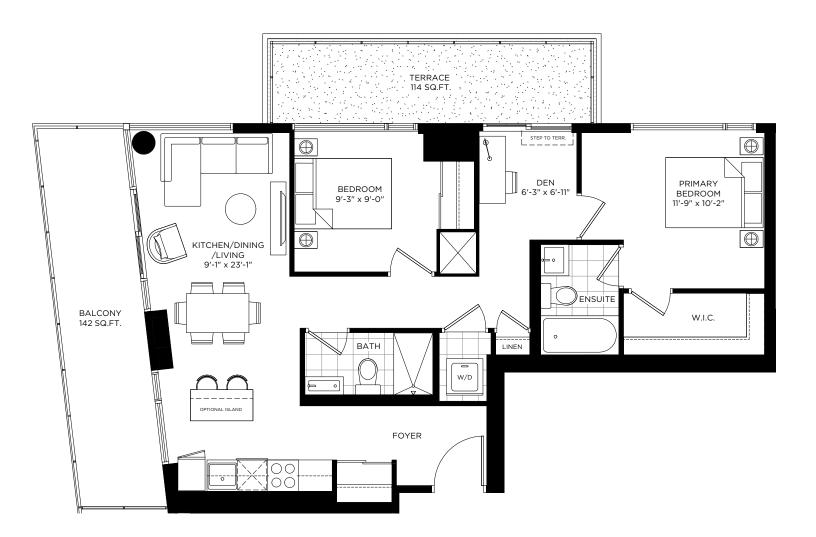


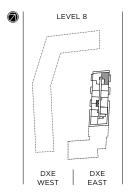




DXE №2DD / 1093 SQ.FT.

INDOOR: 837 SQ.FT. + OUTDOOR: 256 SQ.FT.







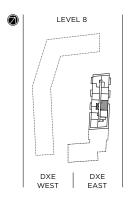




DXE №2EE / 920 SQ.FT.

INDOOR: 776 SQ.FT. + OUTDOOR: 144 SQ.FT.









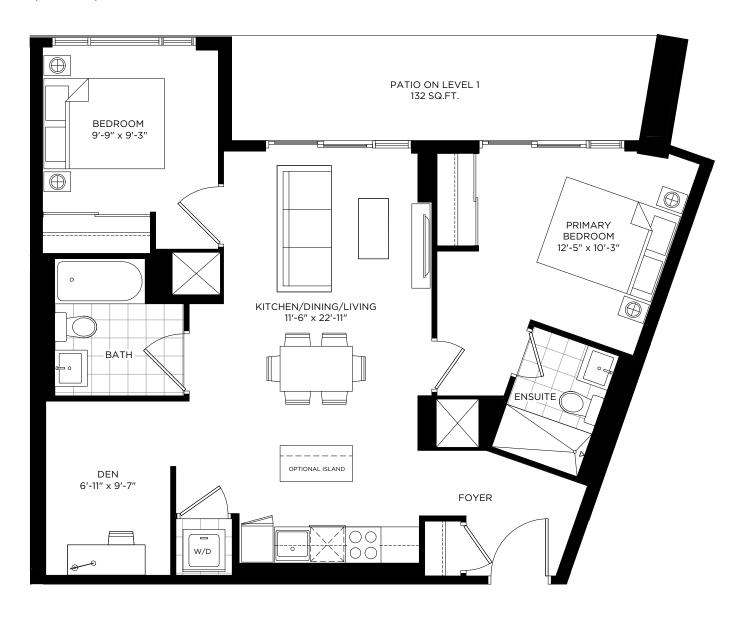


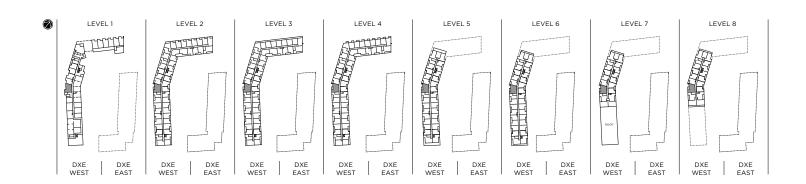
DXE №2FF / 1027 SQ.FT.

INDOOR: 895 SQ.FT. + OUTDOOR: 132 SQ.FT.

BALCONY FOR DXE WEST:

225, 325, 425, 523, 623, 709, 809 (67 SQ.FT.)











DXE №2GG / 1192 SQ.FT.

INDOOR: 975 SQ.FT. + OUTDOOR: 217 SQ.FT.



